## Subject Pronouns + Verb To BE



Subject Pronouns Verb To BE Simple Present – affirmative

Presentation

Complete the statements



#### Subject Pronouns









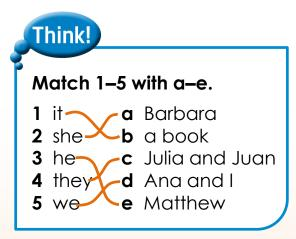
#### Subject Pronouns

#### Watch out!

### In English, we can't leave out the subject pronoun in a sentence.

Sarah is from Spain. **She's** in my class. NOT Sarah is from Spain. Is in my class.

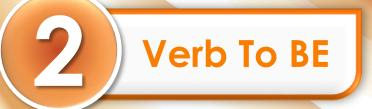
Singular	Plural
I.	we
уои	γου
he	
she	they
it	





#### Listen to the grammar examples. Repeat.

Hi, I'm Anna. He's Paul.





Subject Pronouns Verb To BE Simple Present – affirmative

Presentation

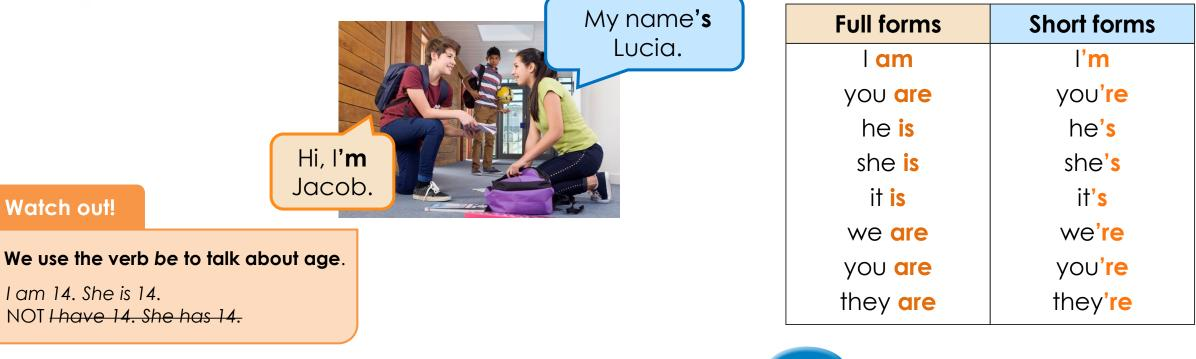
Complete the statements







#### Subject Pronouns and Verb To BE Simple Present affirmative





Watch out!

Listen to the grammar examples. Repeat.

I'm Sam. We're from Brazil.

### Think!

#### Complete the rule.

We use the singular short form of be with the singular prondumsu, he, she, and We use plural short forms with the plural pronouns we, you, and they.



#### Complete the sentences with Subject Pronouns and full forms of the verb be.

- Gemma is 14. She is 14.
- 1 David is from Brazil. \_\_\_\_\_ Brazilian.
- 2 Carol and I are late. \_\_\_\_\_ late.
- 3 The pencil case is pink. \_\_\_\_\_ pink.
- **4** My name's Julia. \_\_\_\_\_ Julia.
- 5 Anna and Lisa are friends. \_\_\_\_\_ friends.
- 6 My dad is French. \_\_\_\_\_ from Paris.
- 7 Jake and I are in the soccer club. \_\_\_\_\_ in the soccer club.



Subject Pronouns and Verb To BE Simple Present affirmative

Look at the pictures. Write sentences with short forms of the verb be.

They / my parents They're my parents

- **1** It / a cat
- 2 They / CDs
- 3 They / pens
- 4 It / my computer



# Credits



Subject Pronouns Verb To Verb To BE Simple Present – affirmative

Teacher Wagner Junior





Verb To BE: Simple Present – negative

Presentation

3

Complete the statements



### end to be. Simple tresent hogonvo









#### Verb To BE: Simple Present – negative

#### Watch out!

To make the short form with *I*, we add *not* after the contracted form.

I'm not NOT *Lamn't* 

## Think!

Complete the rule.

In negative sentences, the word <u>not</u> is used after the verb be.



#### Listen to the grammar examples. Repeat.

She isn't in my class. They aren't hungry.

Full forms	Short forms
l am not	l'm not
you <mark>are not</mark>	you <mark>aren't</mark>
He <mark>is not</mark>	He <mark>isn't</mark>
She <mark>is not</mark>	She <mark>isn't</mark>
it <mark>is not</mark>	it <mark>isn't</mark>
We are not	We <mark>aren't</mark>
You <mark>are not</mark>	You <mark>aren't</mark>
they <b>are not</b>	they <mark>aren't</mark>



Complete the sentences with negative forms of the verb be.



- 1 I \_\_\_\_\_ from Chile.
- **2** We \_\_\_\_\_ sisters.
- **3** Robert \_\_\_\_\_ in my class.
- 4 They \_\_\_\_\_ my books.
- 5 He \_\_\_\_\_ her brother.
- 6 You \_\_\_\_\_\_ twenty-one! You're sixty, Grandpa!
- 7 Bogota \_\_\_\_\_ in Brazil.



Look at the pictures. Write sentences with negative forms of the verb be.

Hi! I'm Kate. I / Emma. I'm not Emma .

- 1 It's a pen. It / a marker.
- 2 We're brother and sister. We / cousins.
- 3 He's my dad. He / my uncle.
- 4 It's a backpack. It / a pencil case.
- 5 They are dogs. They / cats.



# Credits



Subject Pronouns Verb To Verb To BE Simple Present – affirmative Verb To Verb To BE Simple Present – negative

Teacher Wagner Juníor





Verb To BE: Simple Present – yes / no questions and short answers

Presentation

Complete the statements

Presentation

Home Previous Next



#### Verb To BE: Simple Present – yes / no questions and short answers



yes / no	Short answers	
questions	Affirmative	Negative
Am l?	Yes, you <b>are</b> .	No, you <mark>aren't</mark> .
Are you?	Yes, I <mark>am.</mark>	No, l <b>'m not</b> .
ls he	Yes, he <mark>is</mark> .	No, he <mark>isn't</mark> .
ls she	Yes, she <mark>is</mark> .	No, she <mark>isn't</mark> .
ls it?	Yes, it <mark>is</mark> .	No, it <b>isn't</b> .
Are we	Yes, we are.	No, we <b>aren't</b> .
Are you	Yes, you <mark>are</mark> .	No, you <mark>aren't</mark> .
Are they?	Yes, they <mark>are</mark> .	No, they <b>aren't</b> .

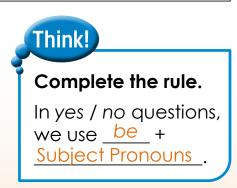
#### Watch out!

In affirmative sentences, we use subject pronoun + be.



#### Listen to the grammar examples. Repeat.

Is he your friend? No, he isn't.





#### Write questions and short answers.

- <u>Are</u> you Russian? Yes, I <u>am</u>.
- 1 \_\_\_\_\_ she your sister? No, she \_\_\_\_\_.
- **2** \_\_\_\_ you 13? No, I \_\_\_\_\_.
- **3** \_\_\_\_\_ it time for lunch? No, it \_\_\_\_\_.
- 4 \_\_\_\_ this your dog? Yes, it \_\_\_\_\_.
- 5 \_\_\_\_ you in a choir? Yes, we \_\_\_\_\_.
- **6** \_\_\_\_\_ blue your favorite color? No, it \_\_\_\_\_.
- 7 \_\_\_\_\_ they in your school? Yes, they \_\_\_\_\_.



Verb To BE: Simple Present – yes / no questions and short answers

#### Read the factfiles. Write questions and short answers.

name / Emma? Is her name Emma ? Yes, it is

- **1** she / 14 \_\_\_\_\_? \_\_\_\_\_.
- **2** she / British? \_\_\_\_\_? \_\_\_\_\_.
- 3 name / James? \_\_\_\_\_? \_\_\_\_\_.
- 4 he / Colombian? \_\_\_\_\_? \_\_\_\_\_.
- 5 he / 12? \_\_\_\_\_? \_\_\_\_\_.
- **6** they / American? \_\_\_\_\_? \_\_\_\_\_?
- 7 they / Ivana and Alexei? \_\_\_\_\_? \_\_\_\_?







# Credits



Subject Pronouns Verb To Verb To BE Simple Present – affirmative Verb To Verb To BE Simple Present – negative Verb To Verb To BE Simple Present – yes/no questions and short answers

Teacher Wagner Junior